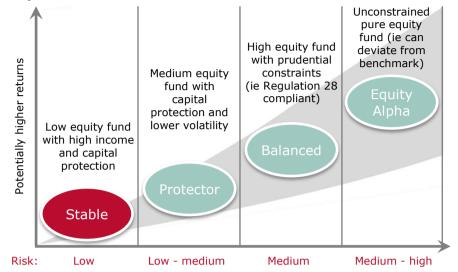
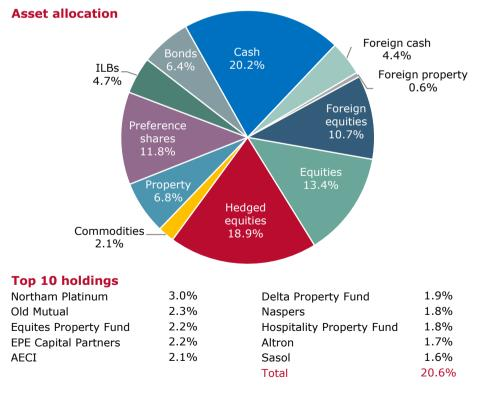
Kagiso Stable Fund May 2017

Date of issue: 12 June 2017

Risk profile



This fund is Regulation 28 compliant compliant and can invest in a wide variety of domestic and international asset classes (such as equities, listed property, conventional bonds, inflation-linked bonds and cash). As the fund aims to maximise returns, it will have a strong bias towards equities - typically the asset class with the highest expected long-term returns. The fund is positioned in our team's best ideas - which emanate from our bottom-up research process - and is actively managed to maximise long-term returns without assuming excess risk of loss.



¹ TER (total expense ratio) = % of average NAV of portfolio incurred as charges, levies and fees in the management of the portfolio for the rolling three-year period to 31 March 2017. A higher TER does not necessarily imply a poor return, nor does a low TER imply a good return. The current TER may not necessarily be an accurate indicationn of future TERs.

² Transaction costs (TC) are unavoidable costs incurred in administering the financial products offered by Kagiso Collective Investments and impact financial product returns. It should not be considered in isolation as returns may be impacted by many other factors over time including market returns, the type of financial product, the investment decisions of the investment manager and the TER. This is also calculated on the rolling three-year period to 31 March 2017.





Portfolio Manager Gavin Wood

Fund objective

To provide total returns that are in excess of inflation over the medium term. It seeks to provide a high level of capital stability and to minimise loss over any one-year period, within the constraints of the statutory investment restrictions for retirement funds.

This fund is suitable for investors who are risk averse and require a high degree of capital stability, while requiring a reasonable income and some capital growth. A typical investor would be retired or nearing retirement and seeking to preserve capital over any one-year period.

Invest with us

Contact your financial adviser or

Visit our website www.kagisoam.com

Call Client Service 0800 864 418

Email clientservice@kagisoam.com

Fax 088 021 671 3112

Fees and charges

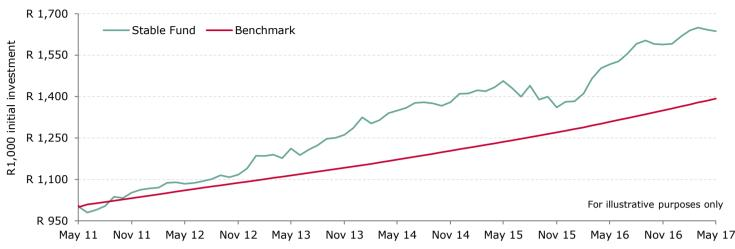
(excl VAT)Initial fee0.00%Financial advisor feemaxOngoing advice feemaxManagement fee1.25%pa

TER11.55%TC20.56%

Kagiso Stable Fund May 2017



Performance¹



| Annualised performance | Fund | Benchmark | Outperformance | Highest# | Lowest# | Risk statistics | Fund | Benchmark |
|------------------------|------|-----------|----------------|----------|---------|----------------------|-------|-----------|
| 1 year | 7.9% | 6.4% | 1.5% | 2.2% | -0.8% | Annualised deviation | 5.0% | 0.1% |
| 3 years | 6.7% | 5.9% | 0.8% | 3.8% | -3.5% | Sharpe ratio | 0.5 | n/a |
| 5 years | 8.6% | 5.6% | 3.0% | 4.0% | -3.5% | Maximum gain* | 17.8% | 39.3% |
| Since inception | 8.4% | 5.6% | 2.8% | 4.0% | -3.5% | Maximum drawdown* | -6.6% | n/a |
| | | | | | | % positive months | 72.6% | n/a |

#Highest and lowest monthly fund performance during specified period

* Consecutive months of change in the same direction

¹ Performance is quoted from Morningstar as at month-end for a lump sum investment using Class A Net Asset Value (NAV) prices with income distributions reinvested (income is reinvested on the reinvestment date). NAV refers to the value of the fund's assets less the value of its liabilities, divided by the number of units in issue. Performance figures are quoted after the deduction of all costs incurred within the fund. Individual investor performance may differ as a result of initial fees, the actual investment date, the date of reinvestment and dividend withholding tax. All performances are annualised (ie the average annual return over the given time period). Actual annual figures are available on request from Client Service.

| Fund size NAV | R262.96 million 148.84 cpu | Income distributions 31 December 2016 | 2.79 | cnu |
|-------------------------------|--|--|------|-----|
| Benchmark | The return on deposits for amounts in excess of R5 million plus 2% (on an after-tax basis at an assumed | 30 June 2016 | 2.32 | • |
| | 25% tax rate). | Investment minimum | | |
| ASISA category Launch date | South African - Multi Asset - Low Equity 3 May 2011 | Lump sum R5,000 Debit order R500 pm | | |

Trustee Melinda Mostert Head: Standard Bank Trustee Services melinda.mostert@standardbank.co.za Portfolio Manager

Gavin Wood, BBusSc, CFA, FFA - gwood@kagisoam.com Gavin is a founder of Kagiso Asset Management (2001) and has headed up the investment team since inception. He also serves as Executive Director. Previously he was an investment analyst with Coronation Fund Managers.

Fund registration no (ISIN) ZAE000155008

Pricing: All funds are valued and priced at 15:00 each business day and at 17:00 on the last business day of the month. Forward pricing is used. The deadline for receiving instructions is 14:00 each business day to ensure same day value. Prices are published daily on our website and in selected major newspapers.

The Kagiso unit trust fund range is offered by Kagiso Collective Investments Limited (RF) (Kagiso), registration number 2010/009289/06. Kagiso is a subsidiary of Kagiso Asset Management (Pty) Limited [a licensed financial services provider (FSP No. 784)], the investment manager of the unit trust funds. Kagiso is a member of the Association for Savings and Investment SA (ASISA) and is a registered management company in terms of the Collective Investment Schemes Control Act, No 45 of 2002.

Unit trusts are generally medium to long-term investments. The value of units will fluctuate and past performance should not be used as a guide for future performance. Kagiso does not provide any guarantee either with respect to the capital or the return of the portfolio(s). Foreign securities may be included in the portfolio(s) and may result in potential constraints on liquidity and the repatriation of funds. In addition, macroeconomic, political, foreign exchange, tax and settlement risks may apply. However, our robust investment process takes these factors into account. Unit trusts are traded at ruling prices and can engage in scrip lending and borrowing. Exchange rate movements, where applicable, may affect the value of underlying investments. Different classes of units may apply and are subject to different fees and charges. A schedule of the maximum fees, charges and commissions is available upon request. Commission and incentives may be paid, and if so, would be included in the overall costs. Kagiso has the right to close the portfolio to new investors in order to manage it more effectively in accordance with its mandate. Additional information is available free of charge on our website or from Client Service.